

HDL-MR0420C.431

4CH 20A High Power Switch Actuator with Current Detection HDI -MR0820C 432

8CH 20A High Power Switch Actuator with Current Detection

HDL-MR1220C.433 12CH 20A High Power Switch Actuator with Current Detection



Datasheet

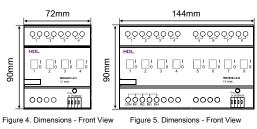
Issued: August 27, 2020 File Edition: A



Figure 1. HDL-MR0420C.431 Figure 2. HDL-MR0820C.432



Figure 3. HDL-MR1220C.433



HDL-MR0420C.431

HDL-MR0820C.432

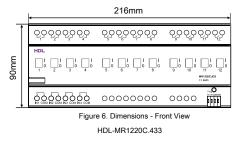
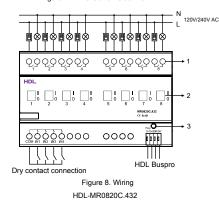




Figure 7. Dimensions - Side View



Overview

4/8/12CH 20A High Power Switch Actuator with Current Detection (See Figure 1-3) has 4/8/12 channels with current detection function(20A for each channel) and 50A magnetic latching relay. With low power consumption and long lifetime, the module has manual control switches and supports scene and sequence control. Its main features include:

- 4/8/12-channel relay output unit
- Scene control and sequence control
- Up to 4/8/12 separate zones
 - 4/8/12 scenes for each zone, scene running time up to 60 minutes
 - 2 sequences for each zone, up to 4/8/12 steps for each sequence
- Light protection delay for each channel (0-60 minutes)
- Mass turn-on delay for each channel (0-25 seconds)
- Manual switch for each channel
- Stair lamp function of the channel settable
- Channel current, used time of load and alarm status of each channel can be detected.
- Selected scene or scene before power off automatically activated when device restarts
- 8/12CH 20A High Power Switch Actuator with Current Detection has 4 dry contacts, supports the functions of longpress dimming and short-press triggering target.
- Easy programming
- Health detection
- 4/8/12-channel current detection, alarm message push function
- HDL Buspro communication
- Supports online update

Components and Operation

Dimensions - See Figure 4 - 7

Wiring - See Figure 8 - 9 (Take the connection of HDL-MR08(12)20C.432(433) as examples)

- 1. Connect to load
- 2. Bypass switch
- 3. Programming button & module indicator

The indicator flashes when device is in normal working mode. Press the button for 3 seconds, then the ID can be read and modified via HDL Buspro Setup Tool.

Installation

Installation - See Figure 10 - 12 (Take HDL-MR1220C.433 as an example)

Step 1. Fix the DIN rail with screws.

Step 2. Buckle the bottom cap of the actuator on the edge of the DIN rail.

Step 3. Press the device on the DIN rail, slide it and fix it up until an appropriate position is adjusted.

Note(s)

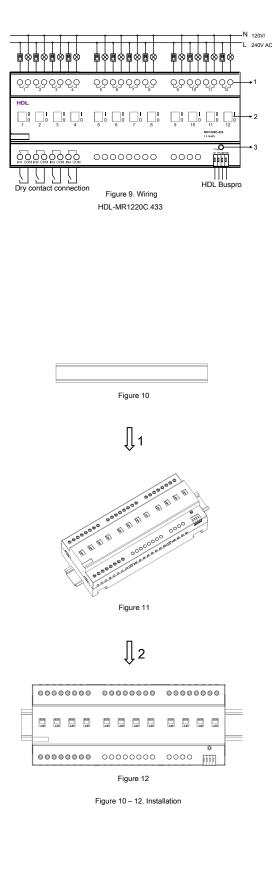
- Buspro cable - CAT5E or dedicated HDL Buspro cable
- Buspro connection Series connection (hand-in-hand recommended).
- Maximum current of each output channel: 20A
- One 20A breaker for each channel for protection

Safety Precautions

- The installation and commissioning of the device must be carried out by HDL or the organization designated by HDL. For planning and construction of electric installations, the relevant guidelines, regulations and standards of the respective country are to be considered
- The device should be installed with DIN rail in DB box. HDL does not take responsibility for all the consequences caused by installation and wire connection that are not in accordance with this document.
- Please do not privately disassemble the device or change components, otherwise it may cause mechanical failure, electric shock, fire or body injury.
- Please resort to our customer service department or designated agencies for maintenance service. The warranty is not applicable for the product fault caused by private disassembly.
- It is not allowed to exceed the range.

Package Contents

Device*1 / Label*5 / Buspro connector*1 / Datasheet*1



Technical Data

Basic Parameters			
Working voltage	24~30V DC		
Working current	38mA/24V DC		
Input voltage	120V/240V AC (50/60Hz)		
Output channel	HDL-MR0420C.431: 4CH, 20A/CH HDL-MR0820C.432: 8CH, 20A/CH HDL-MR1220C.433: 12CH, 20A/CH		
Relay	50A magnetic latching relay		
Maximum current of each channel	20A		
Electronic life time of relay	>60000 (Resistance load)		
Protection	Connect a breaker in each channel		
Communication	HDL Buspro		
External Environment			
Working temperature	-5°C~45°C		
Working relative humidity	≤90%		
Storage temperature	-20°C~60°C		
Storage relative humidity	≤93%		
Specifications			
Dimensions	HDL-MR0420C.431: 72mm×90mm×64mm HDL-MR0820C.432: 144mm×90mm×64mm HDL-MR1220C.433: 216mm×90mm×64mm		
Net weight	HDL-MR0420C.431: 256g HDL-MR0820C.432: 575g HDL-MR1220C.433: 804g		
Housing material	Flame retardant nylon		
Installation	35mm DIN rail installation (See Figure 10 - 12)		
Protection rating (Compliant with EN 60529)	IP20		
Recommended Load Types and Power			
240V, 20A, Resistive, 100,000 cycles, 40°C;			
240V, 20FLA/96LRA, Motor, 30,000 cycles, 40°C;			
240V, 20A, Standard Ballast, 30,000 cycles, 40°C;			
240V, 20A, Electronic Ballast, 6,000 cycles, 40°C;			
120V, 20FLA/96LRA, Motor, 30,000 cycles, 40°C;			

120V, 20A, Electronic Ballast, 6,000 cycles, 40°C;

120V, 20A, Standard Ballast, 30,000 cycles, 40°C;

Name and Content of Hazardous Substances in Products

Components	Hazardous substances						
	Lead (Pb)	Mercury (Hg)	Cadmium (Cd)	Chromium VI (Cr (VI))	Poly-brominated biphenyls (PBB)	Poly-brominated diphenyl ethers (PBDE)	
Plastic	ο	0	ο	0	0	0	
Hardware	0	0	0	0	-	-	
Screw	0	0	0	×	-	-	
Solder	×	0	0	0	-	-	
PCB	×	0	0	0	0	0	
IC	0	0	0	0	×	×	

The symbol "-" indicates that the hazardous substance is not contained.

The symbol "o" indicates that the content of the hazardous substances in all the homogeneous materials of the component is below the limit requirement specified in the Standard IEC62321-2015.

The symbol "x" indicates that the content of the hazardous substance in at least one of the homogeneous materials of the part exceeds the limit requirement specified in the Standard IEC62321-2015.

HDL Buspro Cable Guide

HDL Buspro	HDL Buspro Cable	CAT5/CAT5E	
DATA+	Yellow	Blue/Green	
DATA-	White	Blue white/Green white	
COM	Black	Brown white/Orange white	
24V DC	Red	Brown/Orange	

Technical support

E-mail: hdltickets@hdlautomation.com Website: https://www.hdlautomation.com

©Copyright by HDL Automation Co., Ltd. All rights reserved. Specifications subject to change without notice.